# **Camelot Academy East**

# **Program Information**

Governance	Contracted	Program Type	AEDY
Address	4224 N. Front St.	Grade Range	7-12
	Philadelphia, PA 19140	Total Enrollment	268
Phone	267-335-4764	Average Daily Membership	131
Website	http://cameloteducation.org	Unconfirmed Students*	24

/our-schools/transitionalschools/camelot-academy-

Target	44%	x	1	=	44%
Exceptional	6%	x	1.5	=	9%
Performance Tier	% of Metrics at Tier		Weigh	)T	ighted % of trics at Tier
65% 92%  Low-Income Black/Hispanic	English Language Learner	Has an IEP*	1% Pregnant or Parenting*	24%  Justice-Involved*	1% Homeless*
Student Demographics					
scho east	ools/camelot-academy	-			

Unweighted Overall Score	50% Achieving	Weighted Overall Score:			70%	
Did Not Meet	17%	x	0	=	0%	
Near Target	33%	x	0.5	=	17%	
Target	44%	x	1	=	44%	
Ехсериона	0 76	<b>X</b>	1.5	_	970	

Program was eligible for 18 of 23 metrics

<sup>\*</sup> Self-reported data

Performance

# **Achievement**

Metric Metric Value Tier Target (85%) Keystone Literature Participation Rate 82% **Near Target** 25% 50% 75% 0% 100% (n = 38)85% Keystone Algebra **Near Target** Participation Rate 68% 25% 50% (n = 62)85% **Keystone Biology** Participation Rate 71% **Near Target** 25% 50% 75% 100% 0% (n = 48)90% **PSSA English Language Arts** Participation Rate 99% **Target** 100% 25% (n = 99)90% **PSSA Mathematics** Participation Rate 99% **Target** 75% 25% 50% 100% 0% (n = 99)90% **PSSA Science** Participation Rate 98% **Target** 25% 50% 75% 100% 0% (n = 64)65% Course Performance Percent Earning at Least a C 55% **Near Target** in All Major Subjects Supplemental Information 75% 0% 25% 50% 100% % Earning at Least Bs: 18% (n = 193)IEP Performance\* - Insufficient Sample -Percent Meeting IEP Goals

(n = 9)

<sup>\*</sup> Self-reported data. See User Guide for performance tier cutpoints.

# **Progress**

Metric Value Performance
Tier

#### Credit Accumulation\*

# - Insufficient Sample -

(n = 17)

# Literacy\*

### Percent of Students Meeting Target

Supplemental Information
Not Meeting Target: 46%
Insufficient Test Records: 14%

#### Numeracy\*

# Percent of Students Meeting Target

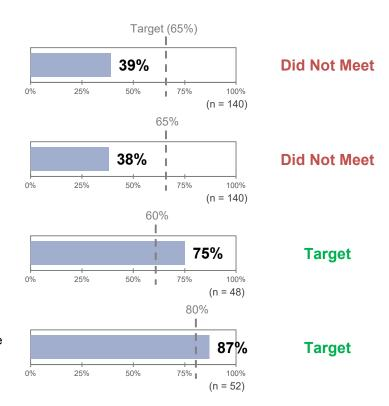
Supplemental Information
Not Meeting Target: 47%
Insufficient Test Records: 15%

#### Restoration

Percent of Students Restored to a Non-Disciplinary School

#### **Grade Promotion**

Percent of Middle Grades Students Promoted to the Next Grade



<sup>\*</sup> Self-reported data. See User Guide for performance tier cutpoints.

# **Climate**

Metric Value Performance Tier

0%

# % of Students Attending At Least 80% of Days

**Supplemental Information** 

Attending at Least 95% of Days: 9% Attending 90-95% of Days: 16% Attending 85-90% of Days: 16% Attending 80-85% of Days: 12% Attending Less than 80% of Days: 47%

# Percent of Students with No Out-of-School Suspensions

# Percent of Students Reducing OSS

### Student Survey: Climate Percent of Most Positive Responses

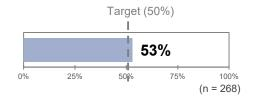
Supplemental Information

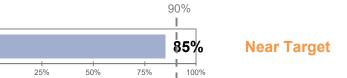
Student Survey Participation Rate: 73%

# Parent Survey: Climate Percent of Most Positive Responses

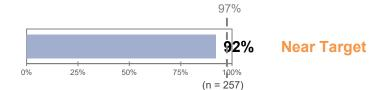
Supplemental Information

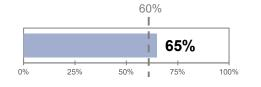
Parent Survey Participation Rate: 25%





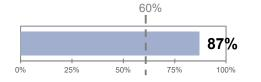
(n = 268)







**Target** 



**Exceptional** 

<sup>\*</sup> Self-reported data. See User Guide for performance tier cutpoints.

# College & Career

Performance Metric Metric Value Tier

#### **Annual Graduation Rate**

Supplemental Information

Total Number of Students Graduating: 9

# - Insufficient Sample -

(n = 0)

### First-Year College Matriculation Rate

Supplemental Information

First Semester College Matriculation Rate: Insufficient Sample

# PSAT, SAT, and ACT Participation

Supplemental Information

Meeting CCP Benchmark: Insufficient Sample

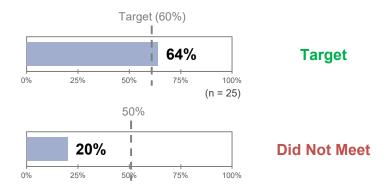
#### Student Survey: College & Career Readiness Percent of Most Positive Responses

Supplemental Information

Student Survey Participation Rate: 73%

# - Insufficient Sample -





### FAFSA and College Application OR Job Application Completion\*

# - Insufficient Sample -

(n = 9)

<sup>\*</sup> Self-reported data. See User Guide for performance tier cutpoints.