## **Excel Academy North**

#### **Program Information**

Contracted Governance Program Type Accelerated 1435 N. 26th St. Grade Range 9-12 Address Philadelphia, PA 19121 Total Enrollment 290 Phone 215-332-3101 Average Daily Membership 193 Website http://cameloteducation.or **Unconfirmed Students\*** 42 g/our-schools/accelerated-

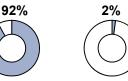
schools/excel-academy-

north

#### **Student Demographics**













Not Available

Low-Income

Black/Hispanic

English Language Learner

Has an IEP\*

Pregnant or Parenting\*

Justice-Involved\*

Homeless\*

Performance Tier	% of Metrics at Tier		Weight	Weighted % of Metrics at Tier	
Exceptional	31%	x	1.5	=	47%
Target	0%	x	1	=	0%
Near Target	13%	x	0.5	=	7%
Did Not Meet	56%	x	0	=	0%
Unweighted Overall Score:	31% Approaching		Weighted Overall Score:		54%
	Program was elig	ible for 16 c	of 20 metrics		

<sup>\*</sup> Self-reported data

### **Achievement**

Metric Value Performance
Tier

#### Keystone Literature Percent Proficient or Advanced

Supplemental Information
Advanced: Insufficient Sample
Proficient: Insufficient Sample
Basic: Insufficient Sample

Below Basic: Insufficient Sample

#### Insufficient Sample -

(n = 24)

## Keystone Algebra Percent Proficient or Advanced

Supplemental Information
Advanced: Insufficient Sample
Proficient: Insufficient Sample
Basic: Insufficient Sample
Below Basic: Insufficient Sample

#### - Insufficient Sample -

(n = 13)

#### Keystone Biology Percent Proficient or Advanced

Supplemental Information
Advanced: Insufficient Sample
Proficient: Insufficient Sample
Basic: Insufficient Sample
Below Basic: Insufficient Sample

#### - Insufficient Sample -

(n = 20)

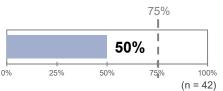
#### Course Performance

Percent Earning at Least a C in All Major Subjects

Supplemental Information % Earning at Least Bs: 10%

# Target (65%) 28% 75% 100% (n = 208)

**Did Not Meet** 



**Did Not Meet** 

IEP Performance\* Percent Meeting IEP Goals

<sup>\*</sup> Self-reported data. See User Guide for performance tier cutpoints.

## **Progress**

Metric Value Performance
Tier

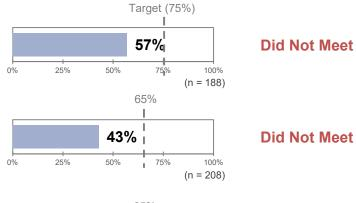
#### Credit Accumulation\*

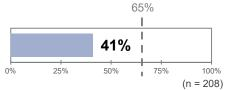
# Literacy\* Percent of Students Meeting Target

Supplemental Information
Not Meeting Target: 31%
Insufficient Test Records: 25%

#### Numeracy\* Percent of Students Meeting Target

Supplemental Information
Not Meeting Target: 32%
Insufficient Test Records: 26%





**Did Not Meet** 

<sup>\*</sup> Self-reported data. See User Guide for performance tier cutpoints.

## **Climate**

Metric Value Performance
Tier

#### Annual Retention Rate

Supplemental Information

Transferring Within Network: 10% Transferring Outside Network: 5%

Leaving the System: 17%

#### % of Students Attending at Least 85% of Days

Supplemental Information

Attending at Least 95% of Days: 3% Attending 90-95% of Days: 9% Attending 85-90% of Days: 6% Attending 80-85% of Days: 9%

Attending Less than 80% of Days: 72%

#### Average Change in Student Attendance Rate

Percent of Students with No Out-of-School Suspensions

#### Percent of Students Reducing OSS

Student Survey: Climate Percent of Most Positive Responses

Supplemental Information

Student Survey Participation Rate: 58%

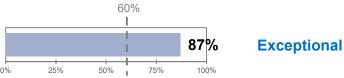
Parent Survey: Climate Percent of Most Positive Responses

Supplemental Information

Parent Survey Participation Rate: 20%







<sup>\*</sup> Self-reported data. See User Guide for performance tier cutpoints.

## College & Career

Metric Value Performance
Tier

#### Annual Graduation Rate

Supplemental Information

Total Number of Students Graduating: 74 Six-Year Cohort Graduation Rate: 57%

#### First-Year College Matriculation Rate

Supplemental Information

First Semester College Matriculation Rate: 8%

#### SAT/ACT Participation Rate

Supplemental Information

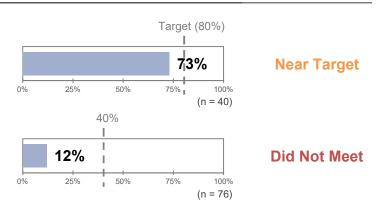
Meeting CCP Benchmark: Insufficient Sample

# Student Survey: College & Career Readiness Percent of Most Positive Responses

Supplemental Information

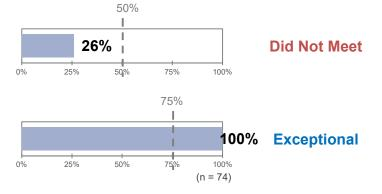
Student Survey Participation Rate: 58%

## FAFSA and College Application OR Job Application Completion\*



#### - Insufficient Sample -





<sup>\*</sup> Self-reported data. See User Guide for performance tier cutpoints.