
Ombudsman Northwest

Program Information

Contracted Program Type Governance Accelerated Address 2111 Eastburn St. Grade Range 9-12 Philadelphia, PA 19138 Total Enrollment 122 Phone 215-924-8950 Average Daily Membership 86 Website http://www.ombudsman.co **Unconfirmed Students*** 30 m/state/pa/



Performance Tier	% of Metrics at Tier		Weight		Weighted % of Metrics at Tier	
Exceptional	29%	x	1.5	=	44%	
Target	29%	x	1	=	29%	
Near Target	0%	x	0.5	=	0%	
Did Not Meet	43%	x	0	=	0%	
Unweighted Overall Score:	58% Achieving		Weighted Overall Score:		73%	

Program was eligible for 14 of 20 metrics

^{*} Self-reported data

Achievement

Metric Value Performance
Tier

Keystone Literature

Percent Proficient or Advanced

Supplemental Information

Advanced: Insufficient Sample Proficient: Insufficient Sample Basic: Insufficient Sample Below Basic: Insufficient Sample

Keystone Algebra

Percent Proficient or Advanced

Supplemental Information
Advanced: Insufficient Sample
Proficient: Insufficient Sample
Proficient: Insufficient Sample

Basic: Insufficient Sample Below Basic: Insufficient Sample

Keystone Biology

Percent Proficient or Advanced

Supplemental Information
Advanced: Insufficient Sample
Proficient: Insufficient Sample

Basic: Insufficient Sample Below Basic: Insufficient Sample

Course Performance

Percent Earning at Least a C in All Major Subjects

Supplemental Information

% Earning at Least Bs: Insufficient Sample

IEP Performance*
Percent Meeting IEP Goals

- Insufficient Sample -

(n = 3)

- Insufficient Sample -

(n = 3)

- Insufficient Sample -

(n = 2)

- Insufficient Sample -

(n = 16)

- Insufficient Sample -

(n = 6)

^{*} Self-reported data. See User Guide for performance tier cutpoints.

Progress

Metric Value Performance
Tier

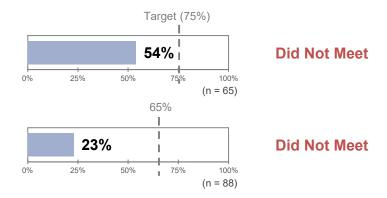
Credit Accumulation*

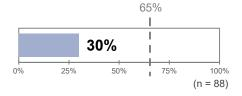
Literacy* Percent of Students Meeting Target

Supplemental Information
Not Meeting Target: 59%
Insufficient Test Records: 18%

Numeracy* Percent of Students Meeting Target

Supplemental Information
Not Meeting Target: 51%
Insufficient Test Records: 19%





Did Not Meet

^{*} Self-reported data. See User Guide for performance tier cutpoints.

Climate

Metric Value Performance
Tier

25%

25%

0%

50%

Annual Retention Rate

Supplemental Information

Transferring Within Network: 4%
Transferring Outside Network: 0%

Leaving the System: 25%

% of Students Attending at Least 85% of Days

Supplemental Information

Attending at Least 95% of Days: 18% Attending 90-95% of Days: 26% Attending 85-90% of Days: 14% Attending 80-85% of Days: 14% Attending Less than 80% of Days: 28%

Average Change in Student Attendance Rate

Percent of Students with No Out-of-School Suspensions

Percent of Students Reducing OSS

Student Survey: Climate Percent of Most Positive Responses

Supplemental Information

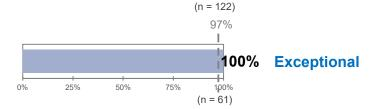
Student Survey Participation Rate: 69%

Parent Survey: Climate Percent of Most Positive Responses

Supplemental Information

Parent Survey Participation Rate: 24%





78%

100%

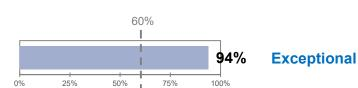
75%

100%

100%

Exceptional

Target



75%

60%

50%

^{*} Self-reported data. See User Guide for performance tier cutpoints.

College & Career

Metric Value Performance
Tier

Annual Graduation Rate

Supplemental Information

Total Number of Students Graduating: 42 Six-Year Cohort Graduation Rate: 56%

First-Year College Matriculation Rate

Supplemental Information

First Semester College Matriculation Rate: 21%

SAT/ACT Participation Rate

Supplemental Information

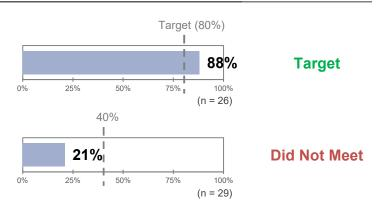
Meeting CCP Benchmark: Insufficient Sample

Student Survey: College & Career Readiness Percent of Most Positive Responses

Supplemental Information

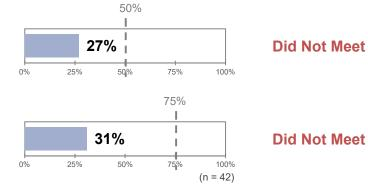
Student Survey Participation Rate: 69%

FAFSA and College Application OR Job Application Completion*



- Insufficient Sample -

(n = 19)



^{*} Self-reported data. See User Guide for performance tier cutpoints.