ernative/

# South Philadelphia High School EOP

## **Program Information**

District EOP Governance Program Type 2101 S. Broad St. Grade Range 9-12 Address Philadelphia, PA 19148 Total Enrollment 419 Average Daily Membership Phone 215-952-1961 262 Website https://www.philasd.org/alt **Unconfirmed Students** 0

## **Student Demographics**

Not Available





Language

Learner

Not Applicable







Low-Income

Black/Hispanic

Has an IEP\*

Pregnant or Parenting\*

Justice-Involved\*

Homeless\*

Performance Tier	% of Metrics at Tier		Weight		/eighted % of letrics at Tier
Exceptional	10%	x	1.5	=	15%
Target	20%	x	1	=	20%
Near Target	0%	x	0.5	=	0%
Did Not Meet	70%	x	0	=	0%
Unweighted Overall Score:	30% Approaching		Weighted Overall Score:		35%
	Program was eligi	ble for 10 c	of 13 metrics		

<sup>\*</sup> Self-reported data

## **Achievement**

Metric Value Performance
Tier

## Keystone Literature

Percent Proficient or Advanced

Supplemental Information

Advanced: Insufficient Sample

Proficient: Insufficient Sample Basic: Insufficient Sample

Below Basic: Insufficient Sample

## Keystone Algebra

Percent Proficient or Advanced

**Supplemental Information** 

Advanced: Insufficient Sample

Proficient: Insufficient Sample
Basic: Insufficient Sample
Below Basic: Insufficient Sample

## Keystone Biology

Percent Proficient or Advanced

Supplemental Information

Advanced: Insufficient Sample
Proficient: Insufficient Sample
Basic: Insufficient Sample

Below Basic: Insufficient Sample

## Course Performance

Percent Earning at Least a C in All Major Subjects

Supplemental Information
% Earning at Least Bs: 23%

## - Insufficient Sample -

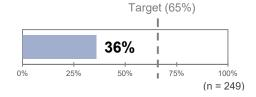
(n = 2)

### - Insufficient Sample -

(n = 1)

## - Insufficient Sample -

(n = 5)



**Did Not Meet** 

## **Progress**

Metric Value Performance
Tier

#### Credit Accumulation

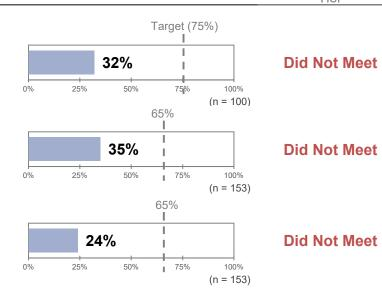
# Literacy\* Percent of Students Meeting Target

Supplemental Information
Not Meeting Target: 50%
Insufficient Test Records: 16%

## Numeracy\*

Percent of Students Meeting Target

Supplemental Information
Not Meeting Target: 64%
Insufficient Test Records: 12%



<sup>\*</sup> Self-reported data. See User Guide for performance tier cutpoints.

## **Climate**

Metric Value Performance
Tier

#### **Annual Retention Rate**

Supplemental Information

Transferring Within Network: 7%
Transferring Outside Network: 0.24%

Leaving the System: 39%

## % of Students Attending at Least 85% of Days

Supplemental Information

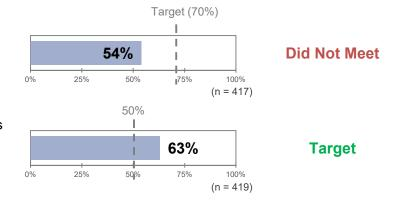
Attending at Least 95% of Days: 37% Attending 90-95% of Days: 16% Attending 85-90% of Days: 9% Attending 80-85% of Days: 10% Attending Less than 80% of Days: 27%

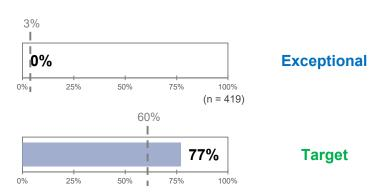
### % of Students Involved in Violent Incidents

## Student Survey: Climate Percent of Most Positive Responses

Supplemental Information

Student Survey Participation Rate: 40%





## College & Career

Metric Value Performance
Tier

### **Annual Graduation Rate**

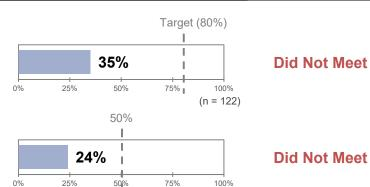
**Supplemental Information** 

Total Number of Students Graduating: 69

# Student Survey: College & Career Readiness Percent of Most Positive Responses

Supplemental Information

Student Survey Participation Rate: 40%



<sup>\*</sup> Self-reported data. See User Guide for performance tier cutpoints.