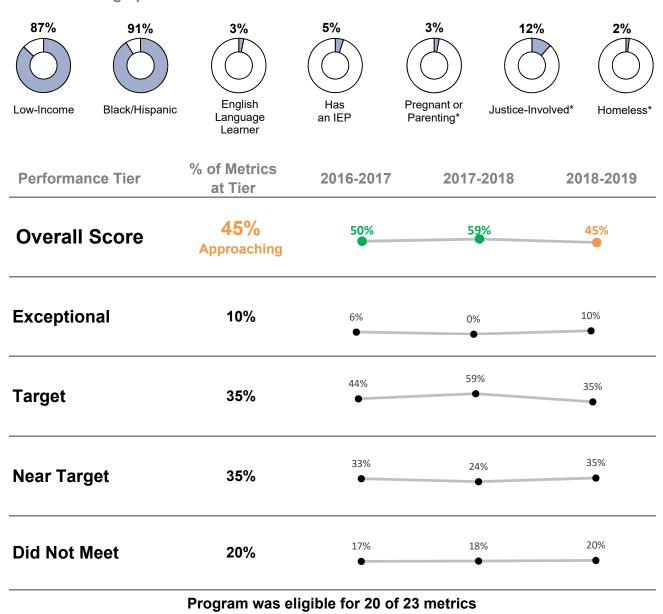
Camelot Academy East

Program Information

Program Type Contracted Governance **AEDY** Address 4224 N. Front St. Grade Range 7-12 Philadelphia, PA 19140 Total Enrollment 329 Phone 267-335-4764 Average Daily Membership Website http://cameloteducation.org/our-schools/transitional-schools/camelot-academy-

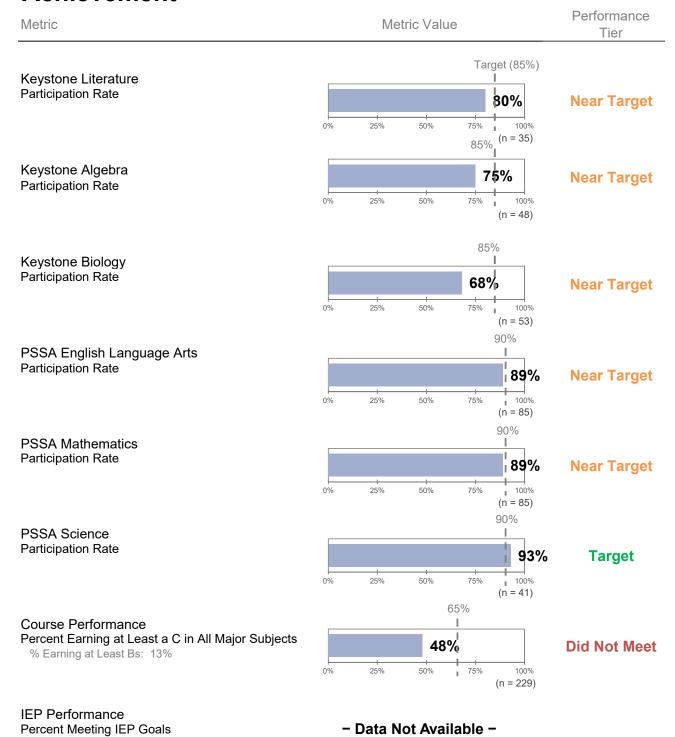
east

Student Demographics



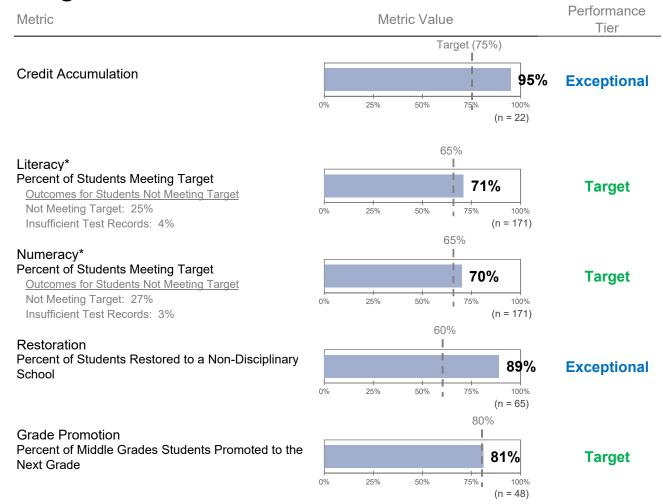
^{*} Self-reported data

Achievement



See User Guide for performance tier cutpoints.

Progress



^{*} Self-reported data. See User Guide for performance tier cutpoints.

Climate

Metric Value Performance
Tier

% of Students Attending At Least 80% of Days

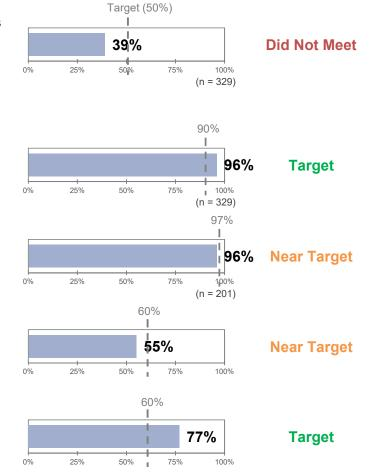
Distribution by Attendance Band
Attending at Least 95% of Days: 6%
Attending 90-95% of Days: 8%
Attending 85-90% of Days: 13%
Attending 80-85% of Days: 12%
Attending Less than 80% of Days: 61%

Percent of Students with No Out-of-School Suspensions

Percent of Students Reducing OSS

Student Survey: Climate Percent of Most Positive Responses Student Survey Participation Rate: 86%

Parent Survey: Climate Percent of Most Positive Responses Parent Survey Participation Rate: 33%



^{*} Self-reported data. See User Guide for performance tier cutpoints.

College & Career

Metric Value Performance
Tier

Annual Graduation Rate (known on-track students)

Total Number of Students Graduating (on-track or off-track students): 26

- Insufficient Sample -

(n = 9)

First-Year College Matriculation Rate

First Semester College Matriculation Rate: Insufficient Sample

- Insufficient Sample -

Target (60%)

(n = 19)

100% (n = 36)

75%

PSAT, SAT, and ACT Participation

% of Students Meeting CCP Benchmark: Insufficient Sample

Student Survey: College & Career Readiness Percent of Most Positive Responses

Student Survey Participation Rate: 86%

50%

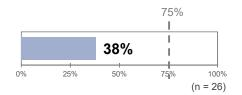
25%

Target

Did Not Meet

FAFSA and College Application OR Job Application Completion*

FAFSA Completion Rate: 38%



Did Not Meet

^{*} Self-reported data. See User Guide for performance tier cutpoints.