Comly Summer Reading Assignments

Scroll down until you see the grade you need.



Happy Reading!

Dear Parents/ Guardians,

Please have your child complete the summer rizefting the first day of FIRST GRADE. This includes reading 3 books and answering questions about the books. It is very important to reinforce reading skills over the summer so your child is ready in September for first grade.



Remember to have your child try to read the books themselves. They may need some help and that's ok. While reading, remind them to sound out their words and use the pictures to help them.

Can't wait to see you in August!!!

Sincerely,

The First Grade Teachers

Summer Reading List

al Geographic Réladers: Safari

By: Gail Tuchman

2.

By: Alyssa Satin Capucilli

3. Pete The Cat: Scuba Cat

By: James Dean

l Geog	graphic <u>Readers: Safari</u>	
an	Write about two of the animals in the book. What were they doing? Please write at least 3 complete sentences and draw a picture of the animals to match your sentences.	Safar
		

cilli

2	I Can Read! My First
After you read the book answer the questions in complete sentences.	Biscuix
Who are the characters?	by AIYSSA SATIN CAPUCILLI pictures by PAT SCHORIES
What is the setting?	
What is the problem?	
What is the solution to the problem?	

3	Pete Cat
Draw a picture about your favorite part in the story.	SCUBA-CAT
Write about your favorite part. Why did y part? Answer in complete sentences.	ou like that



Danny and the Dinosaur By Sid Hoff

• Cover: Who do you think the characters will be in this story?				
© Cover: Where does this story take place?				
op. 8: What did Danny like best about the museum? If you were in the museum with Danny, which displays would you be sure to visit? Why?				
∘p. 13: Make a prediction. What event do you think will happen next?				
∘p. 20: Why did the dinosaur think that the buildings were rocks?				

Dear Parents/ Guardians,

Please have your child complete the summer receptions the first day of FIRST GRADE. This includes reading 3 books and answering questions about the books. It is very important to reinforce reading skills over the summer so your child is ready in September for first grade.



Remember to have your child try to read the books themselves. They may need some help and that's ok. While reading, remind them to sound out their words and use the pictures to help them.

Can't wait to see you in August!!!

Sincerely,

The First Grade Teachers

Summer Reading List

al Geographic Réladers: Safari

By: Gail Tuchman

- 2.
- By: Alyssa Satin Capucilli
- 3. Pete The Cat: Scuba Cat By: James Dean

		Prein
	/rite about two of the animals in the book. /hat were they doing? Please write at least 3	S
C	omplete sentences and draw a picture of the nimals to match your sentences.	
_		
_		
_		

cilli

2	I Can Read! (First
After you read the book answer the questions in complete sentences.	Biscuix
Who are the characters?	by ALYSSA SATIN CAPUCILLI pictures by PAT SCHORIES
	
	
What is the setting?	
	
What is the problem?	
	
	
What is the solution to the problem?	
	

3				I Can Read! My First
Draw a picture ab the story.	out your f	avorite po		Pete*h®Cat scuba-cat
Write about your part? Answer in c	· ·	•	did you	like that
		· · · · · · · · · · · · · · · · · · ·		
				



Danny and the Dinosaur By Sid Hoff

ocover: Who do you think the characters will be in this story?				
· Cover: Where does this story take place?				
op. 8: What did Danny like best about the museum? If you were in the museum with Danny, which displays would you be sure to visit? Why?				
op. 13: Make a prediction. What event do you think will happen next?				
∘p. 20: Why did the dinosaur think that the buildings were rocks?				

∘ p. 36: How did the other animals at the zoo fee Danny and the dinosaur visited?	el when
op. 38: What are some of the places Danny and dinosaur have been so far?	the
op. 59: Why did the children pretend that they find the dinosaur?	couldn't

$_{\circ}$ p. 62: What was the solution of the story? Where did the dinosaur go at the end of the day?				
∘End of	Book:			
What po	art of this story did you like best?			
What w	ould you do if you had a dinosaur?			

Name	Date

by Cynthia Rylant

Vocabulary Word Unscramble

sisters

puppy

collars

vanilla



kicking

lemon

Unscramble the words from the text boxes.

around

growing

street

floppy

an	other	shinning	tornadoes	without	silent
1.	руирр				
2.	lenmo				
3.	hingnin	IS			
4.	enoarh	nt			
5.	estirss				
6.	tertes				
7.	osdota	ren			
8.	cinkigk				
9.	gringw	0			
10.	nsielt				
11.	naillv				
12.	Icosral				
13.	polyfp				
14.	ohituw	t			
15.	adnurc				

Name______ Date_____

Henry and Mudge: The First Book

by Cynthia Rylant

Vocabulary Word Search

Find the words.

Z	t	а	S	t	r	a	İ	g	h	t	е	q	Ο	r
l	О	n	е		У	n	р	е	f	i	m	У	S	е
V	r	р	a	r	е	n	t	S	r		n	d	t	m
b	n	d	r	е	a	m	а	q	i	m	W	У	٧	е
r	а	n	С	V	S	j	S	t	е	r	S	n	С	m
О	d	W	h	е	a	р	Ο	i	n	t	е	d	i	b
t	Ο	q	е	r	j	Z	е	р	d	m		V	Ο	е
h	е	V	d	У	Ο	t	n		S	Ο	r	r	У	r
е	S	Ο	S	t	r	е	а	m	i	h	V	d	а	е
r	t	е		h	Ο	d	V	r	W	b	q	У	Z	d
S	Ο	q		i	m	р	С	Ο			a	r	S	k
n	р	У	i	n	q	h	t	a	Ο		i	W	j	d
t	a	W	е	g		k	Ο	р	t	S	d	r	f	р



brothers	everything	parents	searched	straight
collars	friends	pointed	sisters	stream
dream	lonely	remembered	sorry	tornadoes

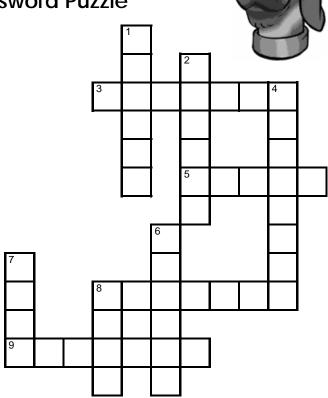
Name	Date

by Cynthia Rylant

Crossword Puzzle

Complete the puzzle.

Word Bank almost walk collars searched weighed floppy short whined smelled pets



Across

3. Mudge grew out of seven in a ro	DW.
------------------------------------	-----

- 5. Mudge was _____ when Henry got him.
- **8.** Mudge _____ one hundred eighty pounds when he stopped growing.
- **9.** Mudge _____ Henry's soapy ears.

Down

- 1. Mudge had _____ ears.
- 2. Henry's parents _____ told him that he couldn't get a dog.
- 4. Henry _____ for a dog.
- **6.** Mudge _____ a little when he was alone without Henry.
- 7. Henry had no _____ at home.
- 8. One day Mudge took a _____ without Henry.

Name	Date

by Cynthia Rylant

Character Map and Writing Activity

Use the character map below to write words that describe Mudge. When you have completed the character map, write about Mudge. Please write neatly.

Mudge	

Name	Date
Name	Date

by Cynthia Rylant It's a Quiz!

Read each of the following. Circle true or false.

1. Henry had two brothers and three sisters.

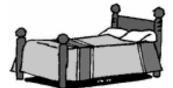
true false

2. Henry had no friends on his street.

true false

3. Henry's parents said he could get a cat.

true false



4. Mudge had straight fur and floppy ears.

true false

- Henry got Mudge when Mudge was a puppy.
 true false
- 6. Mudge grew out of seven collars in a row.

true false

7. Mudge loved Henry's dirty socks.

true false

8. Henry ran down the beach calling for Mudge.

true false

9. Mudge woke up from his lonely sleep and ran to Henry.

true false

10. Henry didn't worry when Mudge walked with him to school.

true false

Name	Date	

by Cynthia Rylant

Answers

Reading Level 2.7

- Page 1: 1. puppy
 - 2. lemon
 - 3. shinning
 - 4. another
 - 5. sisters
 - 6. street
 - 7. tornadoes
 - 8. kicking

- 9. growing
- 10. silent
- 11. vanilla
- 12. collars
- 13. floppy
- 14. without
- 15. around

- Page 2: Answers not needed
- Page 3: Across: 3. collars, 5. short, 8. weighed, 9. smelled.
 - Down: 1. floppy, 2. almost, 4. searched,
 - 6. whined, 7. pets, 8. walk.
- Page 4: Character Map
- Page 5: 1. false
 - 2. true
 - 3. false
 - 4. true
 - 5. true

- 6. true
- 7. false
- 8. true
- 9. true
- 10. true

Date:	
	Date:

Danny and the Dinosaur

Fiction or Nonfiction?

Danny and his friend, the Dinosaur, had a great adventure. Write an event from the story that was fictional, and then tell what the dinosaur would have done in real life, using your research from a nonfiction book! Cite your nonfiction evidence—tell_the title and author of the nonfiction book.

Production of the normalism soon.	
Fictional Action	Nonfiction Action

June 2018



Dear Incoming Grade 3 Students and Parents for the 2018-2019 school year,

Below you will find a list of the suggested books to be read during the summer break. We have also enclosed the Fiction and NonFiction Response questions to be used along with the appropriate book.

For Example:

If students read *Ramona the Pest* by Beverly Cleary, or any other titles by Beverly Cleary, *Horrible Harry in Room 2B* by Suzy Kline, or any other titles in this series, they should complete the Fiction Reading Response questions on a separate piece of paper. (They should answer at least 5 questions).

If students read *Throw Your Tooth on the Roof: Tooth Traditions from Around* the World by Selby Beeler, they should complete the NonFiction Reading Response questions on a separate piece of paper. (They should answer at least 5 questions).

The Third Grade Teachers

Incoming 3rd Graders

Ramona the Pest by Beverly Cleary, or any other titles by Beverly Cleary

Horrible Harry in Room 2B by Suzy Kline, or any other titles in this series

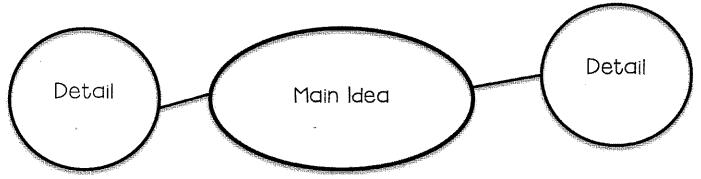
Throw Your Tooth on the Roof: Tooth Traditions from Around the World by Selby Beeler

Fiction Reading Response Questions

- 1. What does the main character/characters learn in this story?
- 2. What do you predict will happen next in this story? What information in the text helped you make that prediction?
- 3. What is the main problem of the story? If you know, how was the problem solved?
- 4. What is the setting of the story? How do you know?
- 5. What was your favorite part of this story? Why?
- 6. Who is the main character? Describe him/her using three adjectives/character traits.
- 7. Why did the author probably write this story?
- 8. What lesson did you learn from this story? Explain.
- 9. Is there anything you would change about the story?
 What is it?
- 10. Would you like to be a character in this story? Why or why not?
- 11. How do you feel about this story? Would you recommend it to someone else? Why or why not?
- 12. Summarize what you read today. What were the most important events? Did you learn anything new about the characters?
- 13. What is the story mainly about?
- 14. What was your favorite part of this story? Why?
- 15 If you were the author, what would you change in the story? Why would you make that change?
- 16. Is what you read believable? Why or why not?

Non Fiction Reading Response Questions

- I. What is the selection you read mainly about?
- 2. What did you find interesting about this selection?
- 3. Did you find an interesting word in this selection? What was it? What does it mean? Use a dictionary to help you find out its meaning and write a sentence of your own using the interesting word you found in your book.
- 4. What are the most important ideas in the selection you read? What information in the text let you know?
- 5. Why did the author probably write this selection? How do you know?
- 6. Write a summary of what you read. What did you learn? What did you find interesting?
- 7. What was the main idea of the selection that you read? What were the supporting details that told you more about the main idea? Make an idea web to organize your thinking.



- 8. How and where could you find out more information about the topic you read about today?
- 9. What else would you like to know about the topic you read about?
- 10. Were there any text features that helped you better understand what you read? What were they and how did they help you?

Frindle

Grade

Book Study Questions:

**Each question is followed by the page and location on the page where the answer can be found (t – top of page, m – middle of page, b – bottom of page).

Chapter I	
1. Of the three lists of students mentioned on page 1, to which list did Nick Allen belong? (pg.1t)	
2. Who was making the "peep" sound in class? (pg.3m)	
Who did Mrs. Avery think it was? (pg.4t)	
3. Did Mrs. Avery ever figure out who was making the "peeping" sound? (pg.5m)	
Chapter 2	
1. What subject does Mrs. Granger teach? (pg.6m)	
2. What made Mrs. Granger famous? (pg.7b)	
3. What did Mrs. Granger love? (pg.8m)	
Chapter 3 1. What was Nick known for in class? (pg.14t)	
2. How did Mrs. Granger answer Nick's question? (pg.15b)	
3	
	4
Chapter 4 1. What was the rule at Nick's house? (pg.17t)	

2. Where in the dictionary did Nick look to get help with his report? (pg.19b)m
Chapter 5
1. Why did Nick have a bad feeling in the pit of his stomach? (pg.22m)
2. What was the title of Nick's report? (pg.24m)
,
3. Who decides which words go in a dictionary? (pg.31t)
Chapter 6
1. What name did Nick give to a pen? (pg.35m)
2. Describe what Nick and his friends did at the Penny Pantry. (pg.37-38)
3. What is an oath? (pg.38m)
Chapter 7
1. Where did Nick want to launch his new word? (pg.39t)
· ·
2. Did Mrs. Granger like the new name for a pen? (pg.40-41)

Chapter 9 1. What did Nick do while Mrs. Chatham talked? (pg.51b) 2. Who did Nick refer to as Mrs. Granger's queen? (pg.54t) Chapter 10 1. How did Judy know that Mrs. Chatham didn't want to talk about the frindle problem? (pg.59b & 60t)	Chapter 8
2. Who did Nick refer to as Mrs. Granger's queen? (pg.54t) Chapter 10 1. How did Judy know that Mrs. Chatham didn't want to talk about the frindle problem? (pg.59b & 60t)	1. Why was Mrs. Granger furious? (pg.42b, 43t)
Chapter 9 1. What did Nick do while Mrs. Chatham talked? (pg.51b) 2. Who did Nick refer to as Mrs. Granger's queen? (pg.54t) Chapter 10 1. How did Judy know that Mrs. Chatham didn't want to talk about the frindle problem? (pg.59b & 60t)	
Chapter 9 1. What did Nick do while Mrs. Chatham talked? (pg.51b) 2. Who did Nick refer to as Mrs. Granger's queen? (pg.54t) Chapter 10 1. How did Judy know that Mrs. Chatham didn't want to talk about the frindle problem? (pg.59b & 60t)	
1. What did Nick do while Mrs. Chatham talked? (pg.51b) 2. Who did Nick refer to as Mrs. Granger's queen? (pg.54t) Chapter 10 1. How did Judy know that Mrs. Chatham didn't want to talk about the frindle problem? (pg.59b & 60t)	2. What was Pete's great idea? (pg.47b)
1. What did Nick do while Mrs. Chatham talked? (pg.51b) 2. Who did Nick refer to as Mrs. Granger's queen? (pg.54t) Chapter 10 1. How did Judy know that Mrs. Chatham didn't want to talk about the frindle problem? (pg.59b & 60t)	
1. What did Nick do while Mrs. Chatham talked? (pg.51b) 2. Who did Nick refer to as Mrs. Granger's queen? (pg.54t) Chapter 10 1. How did Judy know that Mrs. Chatham didn't want to talk about the frindle problem? (pg.59b & 60t)	
1. What did Nick do while Mrs. Chatham talked? (pg.51b) 2. Who did Nick refer to as Mrs. Granger's queen? (pg.54t) Chapter 10 1. How did Judy know that Mrs. Chatham didn't want to talk about the frindle problem? (pg.59b & 60t)	Chapter 9
2. Who did Nick refer to as Mrs. Granger's queen? (pg.54t) Chapter 10 1. How did Judy know that Mrs. Chatham didn't want to talk about the frindle problem? (pg.59b & 60t)	
2. Who did Nick refer to as Mrs. Granger's queen? (pg.54t) Chapter 10 1. How did Judy know that Mrs. Chatham didn't want to talk about the frindle problem? (pg.59b & 60t)	
Chapter 10 1. How did Judy know that Mrs. Chatham didn't want to talk about the frindle problem? (pg.59b & 60t)	
1. How did Judy know that Mrs. Chatham didn't want to talk about the frindle problem? (pg.59b & 60t)	2. Who did Nick refer to as Mrs. Granger's queen? (pg.54t)
1. How did Judy know that Mrs. Chatham didn't want to talk about the frindle problem? (pg.59b & 60t)	
2. What did the students say in the 5th grade class picture? (pg.65m)	
	2. What did the students say in the 5th grade class picture? (pg.65m)
Chapter 11	Chapter 11
What was the title of the story in the Westfield Gazette? (pg.67m)	
Chapter 12	Chapter 12
1. Who is Alice Lunderson? (pg.72b)	
2. What did it mean if Mrs. Allen pushed down on Nick's foot? (pg.75m)	

5.7

4. Why did Bud La		dad a check for \$2,250?		
Chapter 13				
1. When did frindle	e become a habit? (p	og.84m)		
2. What happened	to the checks that v	vent into Nick's trust fund	1? (pg.85m)	,
3. What word did e		get wrong on the spellin		-
Chapters 14				
	ecide not to do anyth	ing about the school lun	ches? (pg.89m)	
2. What change die	d Mrs. Granger notic	e in Nick? (pg.90m)		
			<u></u>	·
Chapter 15				
1. What did Nick b	uy for himself with th	ne money he earned fron	3)
	· · · · · · · · · · · · · · · · · · ·		· · · · · · · · · · · · · · · · · · ·	

SUMMER WORK FOR 5TH GRADE STUDENTS

Dear future fifth graders,

Please read and enjoy the bookchet by Gary Paulsen. When you return to school, we will be giving you a test on how well you connected with the book. You may use the book during the test to refer to for details and evidence that will support your responses.

Some things to think about while reading the book are: from what point of view is the story told, the theme of the story and how the character influences the theme, how each chapter fits into the overall plot of the story, the meaning of unknown vocabulary and figurative language that you encounter as you read.

Please be sure that you are fluent with all addition, subtraction, multiplication, and division basic facts. A website to review this is: xtramath.com. Your parents can create an account for you for free to use all summer.

Sincerely, Mrs. Slegel and Mrs. Hoeffel