Viewing Report Card in the Student Portal

Accessing the Student Portal

1. Navigate to http://www.philasd.org. Select the *Login* button on the right hand side of the screen, beneath the COVID-19 Announcement banner at the top of the page.

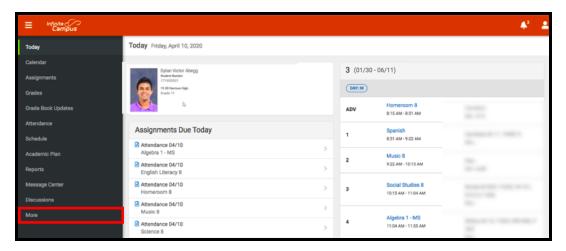


2. Enter your district Username and Password. Click Login.

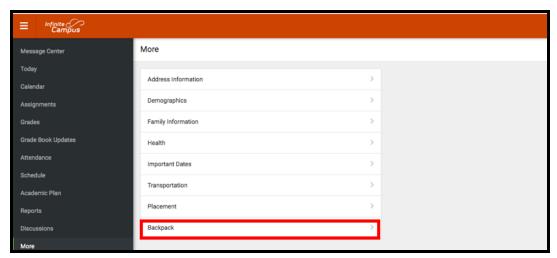


Accessing the Report Card


1. When you log in, you will open **Campus Student**. It will default to the **Today** tool in the *Index* on the left side of the screen. Click **More** in the *Index*.



2. The **More** tool will load. Click on the last tool in the list, *Backpack*.



3. You will see your name, and then a subheading beneath your name that says "Report Card." Click the plus sign before Report Card.



4. You will see a table with three columns - *Document Name, Published Date*, and *Acknowledged*. Under the *Document Name* column, you will see a document titled "19-20 (Insert School Name Here) Report Card." Click on this document to view the report card.




Note: The *Published Date* column will include a timestamp for when the Report Card was last generated by the system. The *Acknowledged* column is not utilized by the District at this time.

- 5. The **Report Card** will generate in a new window. In the upper right side of this window, you may notice the following icons.
 - **Full size screen icon:** The icon with arrows pointing in four different directions will toggle the view to a full screen view.
 - **Printing icon:** Users can begin the process to print the Report Card by clicking on the Printer icon.
 - **Download icon:** The icon of a piece of paper with a downward pointing arrow will allow the user to save the Report Card.

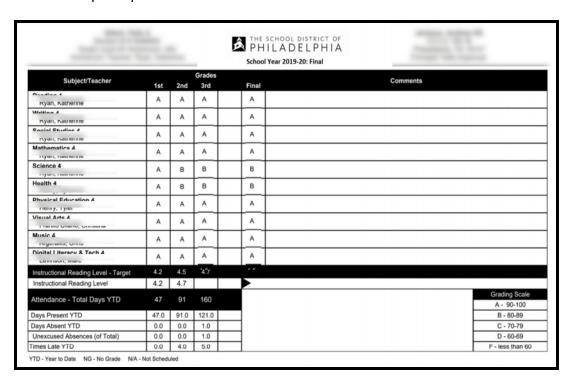


Sample Report Cards

High School Sample Report Card



1st-8th Grade Sample Report Card



Kindergarten Sample Report Card

		5	icho	ol Yea	er 2019-2	0: FI	nal				
Subject/Teacher	1st	2nd	Gra 3	des	Fir	nai	Comments				
Visual Arts K	0	0	_	5	- 0	_					
Music K	-	-	1	-	-	\rightarrow					_
MUSIC K	0	0	1	9	3	١ ١					
Digital Literacy & Tech K	0	0	0			,	(Т
Health K	0	0	1	0	-	5					_
Physical Education K	-		+			+		_	_	_	_
	0	0	L'	9	9	2					
Mathematics K	0	0		0	- 0	0	12				
Science K	-	-	+	-		_	<u>1</u> T;				_
	0	S		S	- 1	5					
Social Studies K	s	s		9	1	8					
Stages of Writing - Target	1	2/3									
Stage of Writing	1	2	Г	Т	$\overline{}$						_
Independent Reading Level - Target	PR	A									
Independent Reading Level	A	В			$\overline{}$						
Attendance - Total Days YTD	47	91	H	90							_
Days Present YTD	46.0	89.5	12	0.5	_						
Days Absent YTD	1.0	1.5	1	5	_						
Unexcused Absences (of Total)	0.0	0.0	0	0	\neg						
Times Late YTD	2.0	3.0	3	0							
Teacher:	_		_	_	Con	977	s of Print	140	2nd	3rd	
Skills and Behaviors that Promote Learn	ina	Tel	2nd	3rd	_	_	trates comprehension of read aloud stories	5	0	0	_
accepts responsibility for choices and actions		N	8	8	_	_	lower case letters	0	0	0	_
an work independently		S	0	0			rhyming words	NG	_	0	_
completes work on time		8	0	8	_	_	upper case letters	NG	0		_
demonstrates consistent effort		s	0	0	kno	ws p	rint contaies a message	s	s	0	
handles conflict appropriately		S	8	S	mat	ches	sounds to letters	0	0	0	
istens and follows directions		N	8	\$			inds the difference between a letter and a	s	0	0	П
makes appropriate movement between activities		N	S	N	work	_		-	-		_
organizes self, materials, and belongings		S	0	0		_	inds the difference between fact and fantas	-	0	5	
participates in group activities		8	\$	N	_		Behaviors	150	2nd	200	-
respects rights, diversity, feelings and property of others		s	s	0	com	versu	appropriate listening behaviors for ations and group settings	N	S		
respects school environment and materi	ais	S	0	0			r meaninç in stories, discussions, and ations	N	s	0	
shows positive attitude towards learning		0	S	0		_	g Behaviors	101	2nd	3rd	
strives for quality work		S	S	0		_	ideas in discussions clearly and accurately	_	0		
works and plays cooperatively with others		N	SS			uses language for a variety of purposes such as					_
Kindergaten Standards Rubric O - Outstanding S - Satisfactory N - Needs In							ng, story retelling, explaining and conversing	s	0	0	