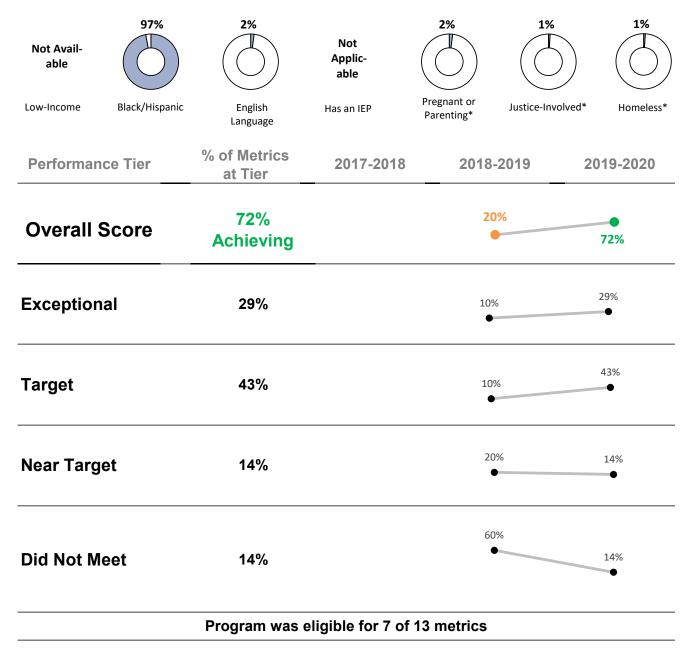
One Bright Ray Mansion Evening

Program Information

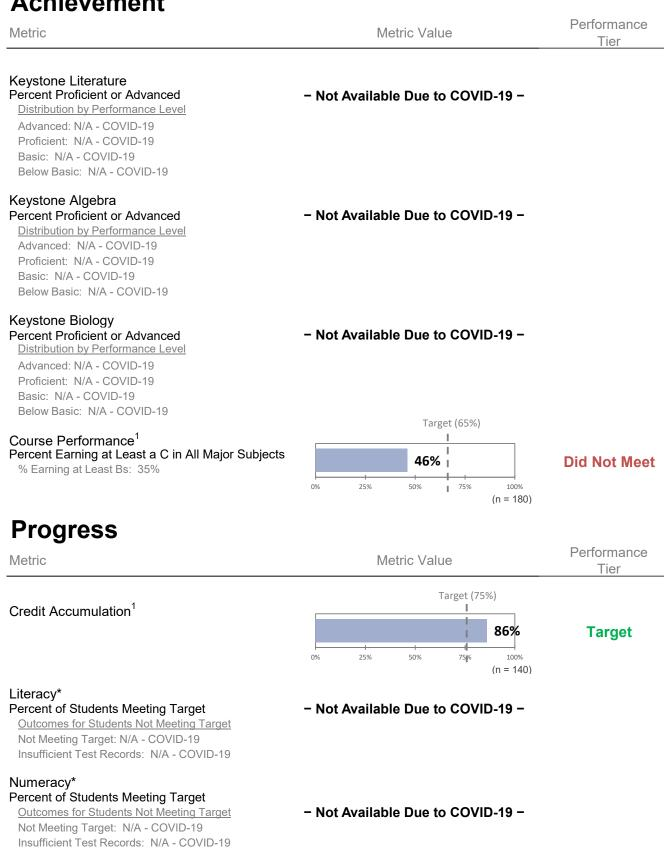
Governance	Contracted	Program Type	Adult Diploma
Address	3133 Ridge Ave	Grade Range	9-12
	Philadelphia, PA 19121	Total Enrollment	265
Phone	215-999-3110	Average Daily Membership	173
Website	https://www.philasd.org/alternative/		

Due to the COVID-19 pandemic and associated school closures, multiple state and local assessments were cancelled during the 2019-2020 school year. Many of the metrics usually included in the AEPR are not comparable to previous years; for others, results are not available.

Student Demographics

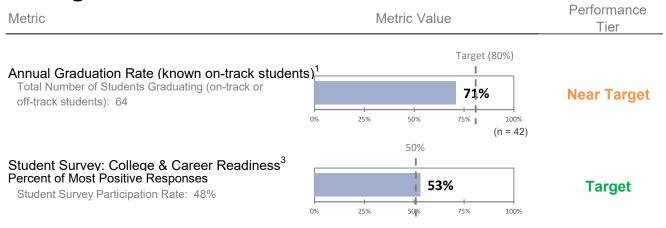


Achievement



2019-2020 AEPR	One Bright Ray M	lansion Evening
Climate		Performance
Metric	Metric Value	Tier
Annual Retention Rate <u>Outcomes for Students Not Retained</u> Transferring Within Network: N/A - COVID-19 Transferring Outside Network: N/A - COVID-19 No Longer in a Philadelphia Public School: N/A - COVI	- Not Available Due to COVID-19 -	
% of Students Attending at Least 85% of Days Distribution by Attendance Band Attending at Least 95% of Days: 50% Attending 90-95% of Days: 23% Attending 85-90% of Days: 12% Attending 80-85% of Days: 8% Attending Less than 80% of Days: 6%	2 86% 0% 25% 50% 75% 100% (n = 265)	Exceptional
% of Students Involved in Violent Incidents ¹	3% I D% 0% 25% 50% 75% 100% (n = 265) 60%	Exceptional
Student Survey: Climate ³ Percent of Most Positive Responses Student Survey Participation Rate: 48%	79%	Target

College & Career



25%

50%

1

75%

100%

0%

* Self-reported data. See User Guide for performance tier cutpoints.

1 These metrics may have been affected by school closures in Spring 2020.

2 These metrics include data only through mid-March. In previous years, these metrics were calculated using data through the end of the school year.

3 Survey window was open through June. Responses and participation rates may have been affected by the school closures in Spring 2020.