Achieve Academy East (Camelot Academy East)

Program Information

Governance	Contracted	Program Type	AEDY
Address	4224 N Front St	Grade Range	7-12
	Philadelphia, PA 19140	Total Enrollment	123
Phone	267-335-4764	Average Daily Membership	50
Website	https://sesischools.com/locatior	ns/achieve-academy-of-philadelphia-ea	ast-campus/

Student Demographics

93%	91%	4%	32%		5%	16%		5%
\bigcirc	\bigcirc	\bigcirc			\bigcirc		\mathbf{b}	\bigcirc
Low-Income	Black/Hispanic	English Language	Has an IEP		gnant or enting*	Justice-Invo	olved*	Homeless*
	of Metrics by formance Tier		2019-2020**		2020-	2021**	202	21-2022
	Overall		76%			-	Арј	38% proaching
Exceptional		38%		50%		15%		
Target		38%	l	38%		23%		
Near Target		0%		(0% 31%		31%	
	Did Not Meet		25%			3%		31%
Tot	tal Eligible Metrics		(20)			(8)		(13)

**Schools shifted to virtual learning for the last few months of the 2019-2020 academic year and were entirely virtual in 2020-2021. As a result, summary metrics may not be comparable across years. Schools eligible for less than half of metrics do not receive an overall score.

Program was eligible for 13 of 23 metrics

2021-2022 AEPR	Achieve Academy East (Camelot Academy East)
Achievement	
Metric	Metric Value Performance Tier
Keystone Literature Participation Rate	– Insufficient Sample –
Keystone Algebra Participation Rate	– Insufficient Sample –
Keystone Biology Participation Rate	– Insufficient Sample –
PSSA English Language Arts Participation Rate	Target (90%)
PSSA Mathematics Participation Rate	Target (90%) 98% Target 0% 25% 50% 75% I 100%
PSSA Science Participation Rate	(n = 40) Target (90%) 96% Target
Course Performance Percent Earning at Least a C in All Major Subjects % Earning at Least Bs: 16%	(n = 26) Target (65%) 44% I 0% 25% 50% I 75% 100% (n = 97)

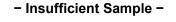
IEP Performance* Percent Meeting IEP Goals

- Insufficient Sample -

Progress

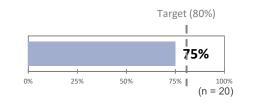
Metric	Metric Value	Performance Tier

Credit Accumulation*



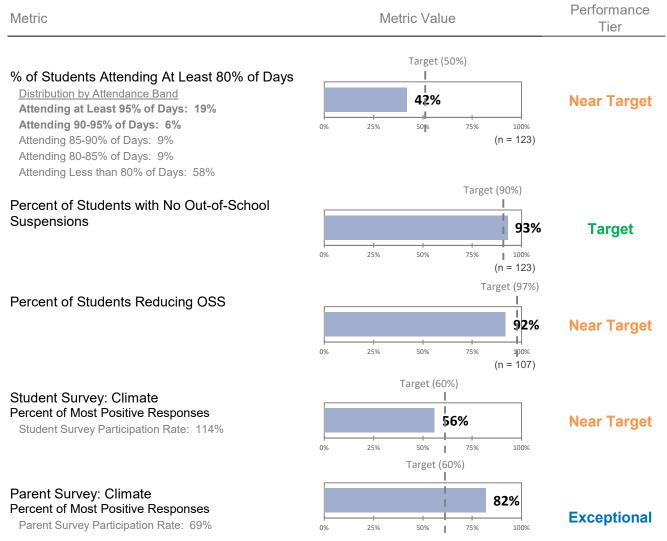


Grade Promotion Percent of Middle Grades Students Promoted to the Next Grade



Near Target

Climate



College & Career

Metric	Metric Value	Performance Tier
Annual Graduation Rate (known on-track students) Total Number of Students Graduating (on-track or off-track students): 22	– Insufficient Sample –	
First-Year College Matriculation Rate	– Insufficient Sample –	
PSAT, SAT, and ACT Participation	– Insufficient Sample –	
Student Survey: College & Career Readiness Percent of Most Positive Responses Student Survey Participation Rate: 114%	Target (50%)	Did Not Meet

FAFSA and College Application OR Job Application Completion*

Insufficient Sample

- Insufficient Sample -