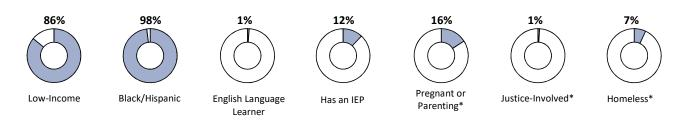
## **One Bright Ray - Elmwood Campus**

## **Program Information**

Governance	Contracted	Program Type	Accelerated
Address	6404 Elmwood Ave	Grade Range	9-12
	Philadelphia, PA 19142	Total Enrollment	230
Phone	215-488-1177	Average Daily Membership	135
Website	https://www.onebrightraycommunity.org/obr-team/elmwood-campus/		

## **Student Demographics**



% of Metrics by Performance Tier	2019-2020**	2020-2021**	2021-2022
Overall	14%		27% Approaching
Exceptional	14%	27%	27%
Target	0%	7%	0%
Near Target	14%	0%	0%
Did Not Meet	71%	67%	73%
Total Eligible Metrics	(15)	(7)	(11)

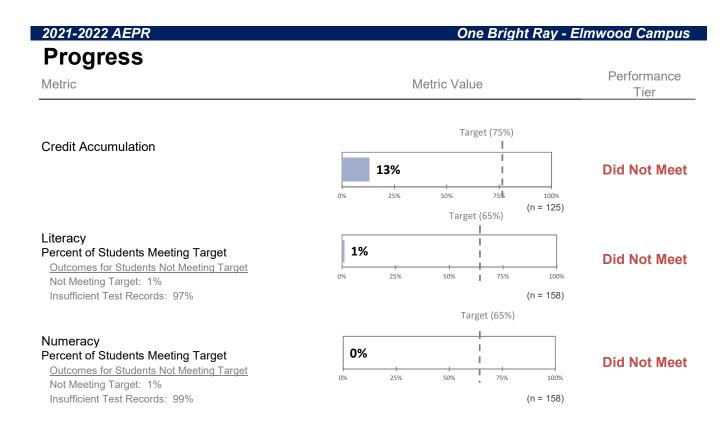
\*\*Schools shifted to virtual learning for the last few months of the 2019-2020 academic year and were entirely virtual in 2020-2021. As a result, summary metrics may not be comparable across years. Schools eligible for less than half of metrics do not receive an overall score.

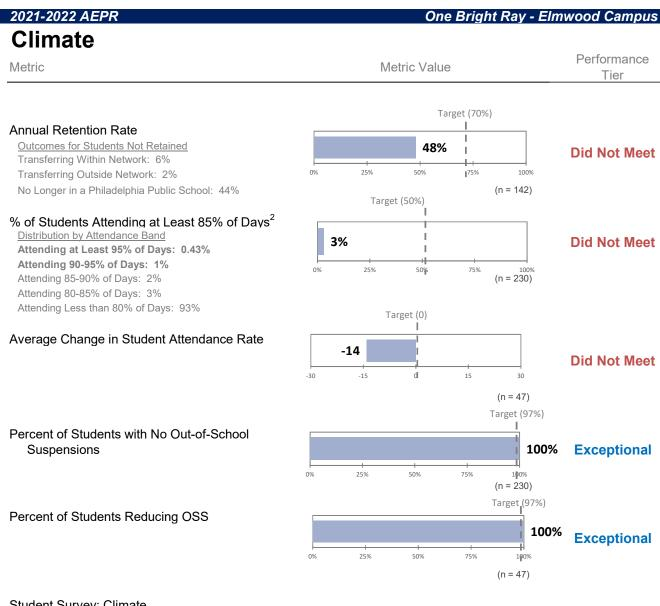
## Program was eligible for 11 of 20 metrics in 2021-2022

2021-2022 AEPR	One Bright Ray -	- Elmwood Campus
Achievement		
Metric	Metric Value	Performance Tier
Keystone Literature Percent Proficient or Advanced Distribution by Performance Level Advanced: Insufficient Sample Proficient: Insufficient Sample Basic: Insufficient Sample Below Basic: Insufficient Sample	– Insufficient Sample –	
Keystone Algebra Percent Proficient or Advanced Distribution by Performance Level Advanced: Insufficient Sample Proficient: Insufficient Sample Basic: Insufficient Sample Below Basic: Insufficient Sample	– Insufficient Sample –	
Keystone Biology Percent Proficient or Advanced Distribution by Performance Level Advanced: Insufficient Sample Proficient: Insufficient Sample Basic: Insufficient Sample Below Basic: Insufficient Sample	– Insufficient Sample –	
Course Performance Percent Earning at Least a C in All Major Subjects % Earning at Least Bs: 4%	Target (65%) <b>7%</b> 0% 25% 50% 75% 100% (n = 163)	Did Not Meet

IEP Performance\* Percent Meeting IEP Goals

- Insufficient Sample -





Student Survey: Climate Percent of Most Positive Responses Student Survey Participation Rate: 13%

Parent Survey: Climate Percent of Most Positive Responses Parent Survey Participation Rate: 3% - Insufficient Sample -

- Insufficient Sample -

2021-2022 AEPR	One Bright Ray -	Elmwood Campu
College & Career	Metric Value	Performance Tier
	Target (80%)	
Annual Graduation Rate (known on-track students) Total Number of Students Graduating (on-track or off-track students): 25	44%	Did Not Mee
	0% 25% 50% 75%	100%
First-Year College Matriculation Rate First Semester College Matriculation Rate: Insufficient Sample	– Insufficient Sample –	
SAT/ACT Participation Rate % of Students Meeting CCP Benchmark: NA Insufficient Sample	– Insufficient Sample –	
Student Survey: College & Career Readiness Percent of Most Positive Responses Student Survey Participation Rate: 13%	– Insufficient Sample –	
FAFSA and College Application OR Job Application Completion* FAFSA Completion Rate: 40%	Target (75%)	96% Exceptional

0%

25%

50%

75%

(n = 25)

. 100%