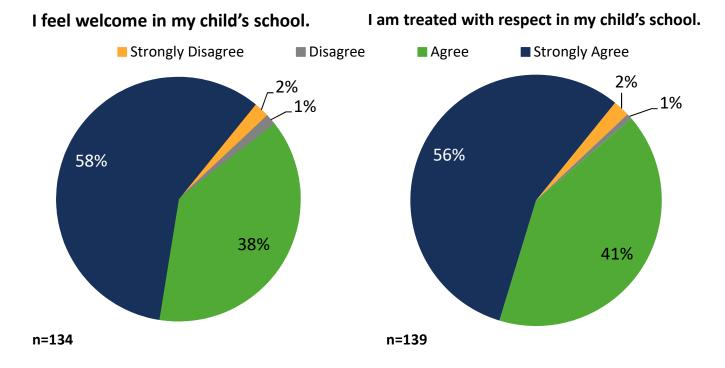
### 2017-2018 District-Wide Parent Survey Snapshot James Logan School

Each spring, we ask parents and guardians to take a survey about their child's school. This report shows how parents and guardians from your school responded to some of the key questions.

In the spring of 2018, 140 parents and guardians at James Logan School completed the survey. That is 44% of all parents at this school.

## **Questions About School-Community Relationships**

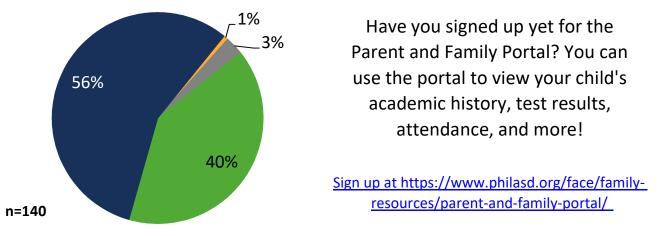


### Check out our Parent and Family Engagement Policy!

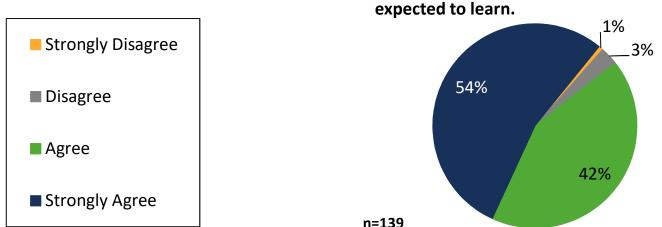
https://www.philasd.org/face/family-engagement-policy/

# **Questions About School Communication**

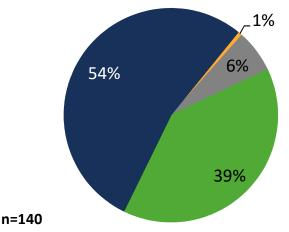
#### My child's school gives me information about how I can help my child be successful in school.



My child's school gives me information about what my child is



### My child's school informs me about Family Workshops and Family Education opportunities.



Do you know about our Family Academy: Courses and Training (FACT)? Check out the calendar of workshops offered across the city at:

https://www.philasd.org/face/fact/